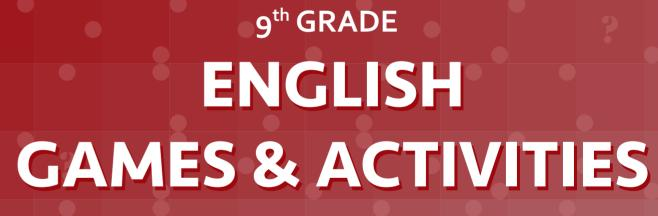


9<sup>th</sup> GRADE



**THEME 3** MOVIES

T.C. MİLLÎ EĞİTİM BAKANLIĞI





Theme	Functions	Activities	Skills	Page
Theme 3 Movies	<ul> <li>F1 Talking about likes/dislikes, hobbies and free time activities</li> <li>F2 Expressing opinions</li> <li>F3 Making preferences</li> <li>F4 Asking about and telling the time and the date</li> <li>F5 Inviting and refusing accepting an invitation</li> </ul>	<ol> <li>Acrostic Genre Puzzle (F2)</li> <li>Hobbies and Equipment Matching (F1)</li> <li>Prizes, Prizes (F1)</li> <li>Do We Think the Same? (F1/F2)</li> <li>The Weekend (F2/F3)</li> <li>Giving Your Opinion (F2/F3)</li> <li>Preferences Board Game (F3)</li> <li>Lovely Weekend (F3/F5)</li> <li>Quick Decline (F5)</li> <li>What Time Is It? (F4)</li> <li>Tell Me the Date (F4)</li> <li>Social Butterfly (F5)</li> <li>Likes and Dislikes Game (F1)</li> <li>Clock Matching (F4)</li> <li>Let's Write a Review! (F2)</li> </ol>	Listening/Speaking/Writing Listening/Speaking/Reading Listening/Speaking/Reading Listening/Speaking/Reading Listening/Speaking/Reading Listening/Speaking/Reading Listening/Speaking/Reading Listening/Speaking/Reading Listening/Speaking/Reading Listening/Speaking/Reading/Writing Listening/Speaking/Reading/Writing Listening/Speaking/Reading/Writing Listening/Speaking/Reading/Writing Listening/Speaking/Reading/Writing Listening/Speaking/Reading/Writing Listening/Speaking	51 52 52 53 53 53 53 54 54 54 55 55 55 56 56 56 57 57
Answer Keys & Audio Scripts				
Appendi	x			59-74

# **ICONS USED IN THE BOOK**



Duration





Link



Cut



Individual Activity



Pair Work



Group Work



Whole Class Activity



QR Code for Listening



## HEME 3 MOVIES

#### FUNCTIONS F1 F2

Talking about likes/dislikes, hobbies and free time activities Expressing opinions

- F3 Making preferences F4
- Asking about and telling the time and the date *F*5 Inviting and refusing accepting an invitation

#### **Acrostic Genre Puzzle** 1

This activity aims to revise and consolidate film genre names and have students ask for/express opinions about film genres.

#### **Materials and Preparation**

Copy the worksheet on page 59 and make sure that each student in the class has one.

20

#### **Procedure**

- Hand out the copies to students and tell them that this is an acrostic puzzle, which means there is 1 a hidden word that they need to find when the puzzle is completely solved. Ask them to fill in the puzzle by using the film posters as clues to the film genre names. Once students have finished, elicit answers and finally ask for the hidden word (ORDINARY).
- Have students work in pairs to share their opinions about the film genres given in the acrostic puzzle. 2 Tell them that they are supposed to use some of the words given in the box while expressing their opinions. Monitor while walking around the classroom and help when necessary.

#### **Hobbies and Equipment Matching** 2



This activity aims to revise and consolidate words/phrases related to hobbies/leisure activities and have students talk about their hobbies.

#### **Materials and Preparation**

Copy and cut up hobby cards on page 60 and make sure that each student has two hobby cards. Copy and cut up the corresponding equipment cards on page 61 for every hobby card.

- Give two hobby cards and two equipment cards to each of the students. Make sure the equipment 1 cards do not match the hobby cards in their hand.
- Tell students that these are their favourite hobbies and leisure activities. However, the equipment is 2 from a hobby/leisure activity they no longer do, and they need appropriate pieces of equipment for their current hobbies/leisure activities.
- Tell students that they are supposed to find the needed equipment and give away the old one. 3 In order to do this, they should ask about other people's hobbies and tell them about their own hobbies while moving around the classroom.
- If you need/wish to demonstrate how to play the game, take two hobby cards and two equipment 4 cards. Go near a student of yours and say, "What do you like doing in your free time?" or "What are your hobbies?" When s/he tells you about his/her hobbies/leisure activities, check if you have his/ her needed equipment. If you don't have it, say "Oh, that's bad. I have nothing useful for you." Then say, "I'm crazy about ..." or "I love/enjoy ..." "Do you have anything for me?" If s/he has the equipment you need, take the equipment card and thank him/her. Then talk to another student and repeat the process. When you find someone who needs one of your pieces of equipment, give the equipment card saying "Oh, really? I have something you need." or "Would you love this?"
- 5 After the demonstration, ask students to get up and start the activity. Tell them that they can sit down once they have found someone to give away their useless equipment and they have got the pieces of equipment they need.
- Go around the classroom and monitor. Stop the activity after an appropriate length of time even if 6 there are some students who have not been able to find/give away their equipment cards.



## **THEME 3 MOVIES**

#### FUNCTIONS

F1 Talking about likes/dislikes, hobbies and free time activities
 F2 Expressing opinions
 F3 Making preferences

F4 Asking about and telling the time and the date
 F5 Inviting and refusing accepting an invitation



This activity aims to revise and consolidate words/phrases related to hobbies/leisure activities and have students talk about their hobbies.

#### **Materials and Preparation**

Copy and cut up the hobby cards on page 62 and the prize cards on page 63. Make sure the prizes match the hobbies you have selected.

#### Procedure

- 1 Give each student one hobby card and ask them to read it. Then tell students that they have won a prize. Hand out the prize cards and make sure that everybody gets a prize which has nothing to do with their hobby.
- **2** Ask students if they are happy with their prize. When they say no, tell them that there has been a mistake and the prizes are all messed up. Tell them that they are supposed to give away the prize card they have in hand and get one matching their hobby card. In order to do this, they should ask about other people's hobbies and tell them about their own hobbies while moving around the classroom.
- **3** After the demonstration, ask students to get up and start the activity. Tell them that they can sit down once they have found someone to give away their unwanted prizes and they have got a better prize in exchange.
- **4** Go around the classroom and monitor. Stop the activity after an appropriate length of time even if there are some students who have not been able to find/give away their prize cards.



This activity aims to have students express opinions about hobbies and free time activities.

#### **Materials and Preparation**

Copy and cut up the opinion cards on page 64 and make sure that two students in each group have the same cards.

- 1 Divide students into groups of sixteen (or twelve-fourteen if necessary) and give out the cards to students. Make sure each card appears twice in a group.
- **2** Tell students that they need to ask for and give opinions about a variety of hobbies and free time activities so that each student will find a group member whose opinions are precisely the same as his/hers.
- **3** Once students have found someone who agrees with them about everything, have them work in pairs to exchange ideas in order to see if they really agree with what is written about the hobbies and free time activities on their opinion cards. Stop the activity after an appropriate length of time.



# HEME 3 MOVIES

#### FUNCTIONS F1 F2

Talking about likes/dislikes, hobbies and free time activities Expressing opinions F3 Making preferences F4

Asking about and telling the time and the date Inviting and refusing accepting an invitation



*F*5

This activity aims to have students express their opinions and make preferences.

#### **Materials and Preparation**

Smartboard/Laptop Internet Access

#### Procedure

- 1 Scan the QR code.
- 2 Open the preparation exercise first. Then, have students listen to the audio and make sure that all of them can hear properly. If necessary, you may copy the materials given at the bottom of the page.
- Follow the instructions and have them complete the exercises on the page. 3
- 4 After they have completed the exercises, encourage them to make a discussion session about whose weekend they would prefer and why.

# **Giving Your Opinion**

This activity aims to have students express their opinions and make preferences.

#### **Materials and Preparation**

Smartboard Internet Access

#### **Procedure**

- Scan the OR code. 1
- 2 Open the preparation exercise first. Then, have students watch the video and make sure that all of them can see and hear properly.
- Follow the instructions and have them complete the exercises on the page. 3
- After they have completed the exercises, encourage them to make a discussion session about their 4 opinions and preferences about movies/TV series.





This activity aims to have students make preferences.

#### **Materials and Preparation**

Copy the material on page 65 and make sure that each pair has one. Dice and pins

- Tell students to work with their partners. Each pair should have a dice, and each student should 1 have a pin.
- 2 Have them throw the dice and walk with their pins through the board. They should make sentences expressing their preferences using one of the options in the boxes.
- Monitor the class and encourage some students to speak out their sentences from time to time. 3



9<sup>th</sup> GRADE

## THEME 3 MOVIES

#### FUNCTIONS

*E*5

F1Talking about likes/dislikes, hobbies and free time activitiesF2Expressing opinions

- F3 Making preferences F4 Asking about and te
  - Asking about and telling the time and the date Inviting and refusing accepting an invitation



This activity aims to have students make preferences, and invite, refuse, or accept an invitation.

### **Materials and Preparation**

Copy and cut up the materials on pages 66-67 and make sure that each group has one pair.

#### Procedure

- **1** Divide class into groups of four.
- 2 Copy one set of role cards and situation cards for each group.
- **3** Tell students to sit around a table, and put the situation cards face down in the middle of it. The cards should be in order from 1 to 6.
- 4 Ask each player to have a role card; A, B, C, or D.
- **5** Tell students that it is a lovely weekend and they are sitting at home feeling bored.
- **6** Have them turn up the situation cards one by one and make/accept/refuse invitations based on the list of preferences on their role cards.
- 7 Tell them to continue the game until they agree on an activity for each situation card.

# 🧕 Quick Decline 🕺 🔀

This activity aims to have students make invitations, and refuse or accept an invitation.

#### **Materials and Preparation**

Copy and cut up the material on page 68 and make sure that each group has one.

- 1 Divide students into four groups. Give each group one set of cards you have copied and cut up.
- 2 Tell them to shuffle the cards and place them face down in a pile on the table. One of the students in the group should pick up a card and invite the student on his/her right to do the activity in a very quick way. (e.g. "Would you like to do origami after school?") The student on his/her right should try to win the card by declining the invitation and giving an excuse in a very quick way. (e.g. "I'm sorry, but I have to go fishing with my dad.")
- **3** The students are not allowed to use the same excuse twice, or pause for a while to ask or answer. If one cannot do it properly, the invitation passes to the next student on the right.
- **4** Continue the game until all the cards have been used. The student with the most cards at the end of the game wins.



# THEME 3 MOVIES

#### FUNCTIONS

*F*5

F1 Talking about likes/dislikes, hobbies and free time activities
 F2 Expressing opinions
 F3 Making preferences

F3 Making preference F4 Asking about and

Asking about and telling the time and the date Inviting and refusing accepting an invitation



This activity aims to have students practise telling the time.

### **Materials and Preparation**

Copy and cut up the opinion cards on page 69 and make sure that two students in each group have the same cards.

### Procedure

#### STEP 1

- 1 Ask students to work in pairs and give each pair a set of clock cards along with a set of time cards. Have students shuffle each set and spread them face down on the desk in two separate sets.
- 2 Tell students that they need to turn over one card from each set. If one of them turns over a matching pair of cards (if the clock face and the time are matched), s/he is supposed to say the time. (e.g. "It is half past seven.") S/he then keeps the matching pair of cards and plays another turn. If the two cards do not match, the student turns them back over and keeps them in the same spot. The student who has the most cards at the end of the game becomes the winner.

#### STEP 2

- 1 Ask students to put away the set of time cards and shuffle the clock cards. Have them place the shuffled cards face down as a pack on the desk.
- 2 Tell students that they need to pick a card from the pile and show it to their partner, asking "What is the time?" The other student is supposed to tell the time on the card. If the student answers the question correctly, s/he scores a point. The student who has the most points at the end of the game becomes the winner.



This activity aims to have students practise telling the date.

#### **Materials and Preparation**

Copy and cut up the tables on page 70; one copy is required for each pair of students.

- 1 Divide students into pairs—one of the pairs is Student A, and the other is Student B.
- 2 Give students their own corresponding worksheet and tell them to keep it face down on the desk so that their partner cannot see it.
- **3** Tell students that they are supposed to ask questions about the missing dates in the table on their worksheet in turns and fill in the table with their partner's answers. (e.g. A: What is the date in square A1? B: It's the 3<sup>rd</sup> of March.)
- 4 Monitor while walking around the classroom and help when necessary. When the activity is finished, have students compare their own worksheet with their partner to check for any misspellings.



# THEME 3 MOVIES

#### **FUNCTIONS**

F1 Talking about likes/dislikes, hobbies and free time activities
 F2 Expressing opinions

- F3 Making preferences F4 Asking about and te
  - Asking about and telling the time and the date Inviting and refusing accepting an invitation



*E*5

This activity aims to have students make invitations, and refuse or accept an invitation.

### **Materials and Preparation**

Copy and cut up the material on page 71 and make sure that each student has one.

#### Procedure

- 1 Tell students to work with their partners. Give each student a blank diary.
- 2 Write a list of eight different activities on the board.

**For example:** go for a picnic, surf on the Net, play chess, go to the cinema, work out, take photos, go swimming, do origami, etc.

- **3** Tell students that they must fill up four days on the planner, and choose two activities for each. They are free for three days.
- **4** When they have filled up their diaries, tell them to discuss their social program with their partners and make new plans together. Remind them of asking questions and using expressions like:
  - Why don't we...?

- Oh, I think it is a fantastic idea!

- Thanks. that sounds nice!

- Let's...!
- How about...?
- Shall we...?
- Oh, What a great idea!
- Oh, I'd love to, but... - Sorry, but...

- Cool!

13 Likes and Dislikes Game



This activity aims to revise and consolidate words related to hobbies/free time activities and have students talk about their likes/dislikes.

#### **Materials and Preparation**

Copy the game board on page 72 and make sure that each group in the class has one. Each group should have a dice, and each student should have one counter or something equivalent to move across the board.

- 1 Divide students into groups of three or four and give a copy of the game board and a dice to each group. Make sure that all group members have a counter (or something equivalent) of their own. Tell students that they need to roll the dice and move their counter along the board in turns.
- 2 Inform students about the following rules of the game:
  - Once a student lands on a square, s/he is supposed to talk about the topic on the square for twenty seconds without long pauses.
  - If s/he cannot find anything to say about the topic or stops talking before his/her time is up, s/he needs to go back to his/her previous square.
  - The first person that can reach the finish square becomes the winner.
- **3** Monitor while walking around the classroom and help when necessary. You do not have to wait for each group to have a winner; you can stop the activity after an appropriate length of time.



## **HEME 3 MOVIES**

#### FUNCTIONS

*F*5

- F1 F2 Talking about likes/dislikes, hobbies and free time activities Expressing opinions Making preferences
- F3 F4
  - Asking about and telling the time and the date Inviting and refusing accepting an invitation



This activity aims to have students practise telling the time.

### **Materials and Preparation**

Copy and cut up the clock cards on page 73 and make sure that each group has two sets of cards.

#### **Procedure**

- Divide students into groups of four or five and give out one set of clock cards to each group. Ask 1 them to deal out the cards equally among them; they each need to have 4 or 5 cards. Then give each group the second set of cards. Ask them to place the pack face down in the middle.
- In order to demonstrate how to play the game, do the first round with the whole class. Name a 2 student in each group to begin and ask them to pick up a card from the pile on the desk and look at it. Tell them that they are not supposed to show it to the others. Have other members in the group ask "What time is it?" The one who has picked up the card from the pile must tell the others the time. Have students put up their hands if they have the same card. Ask the player with the matching card in each group to take both cards and discard them. Then it is that player's turn to pick up a card from the pile. Tell students that they need to get rid of all their cards and the one to get rid of his/her cards first becomes the winner.
- 3 Resume the game; monitor while walking around the classroom and help when necessary. You do not have to wait for each group to have a winner; you can stop the activity after an appropriate length of time.

### 15 Let's Write a Review! 35 📭 👥



This activity aims to revise and consolidate words/phrases used in film reviews and have students read/write film reviews.

### **Materials and Preparation**

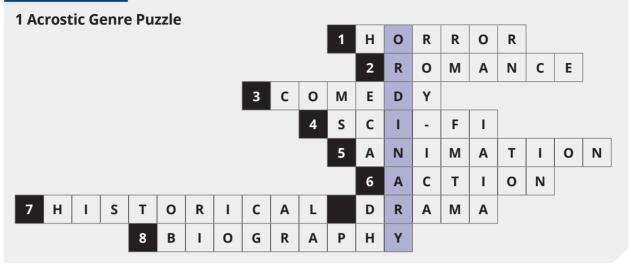
Copy the worksheet on page 74 and make sure that each student in the class has one.

- Give each student a copy of the worksheet. Ask them to read the two reviews and underline the 1 words used to describe films. Have them work individually.
- Allow 8-10 minutes for this and then stop the activity and elicit the answers. 2
- 3 Afterwards, ask students to choose a film they like/dislike and write their opinions about it in a short review by using at least two of the words given in the boxes. If you think your students might not be familiar with some of the words given, you may wish/need to go over them before starting the activity.
- As a follow-up activity, you can have students work in pairs and peer check each other's reviews or 4 have some of them read out their reviews.



Answer Keys & Audio Scripts

### **Answer Key**



### **Answer Key**

#### 11 Tell Me the Date



### **Answer Key**

#### 15 Let's Write a Review!

#### Review #1

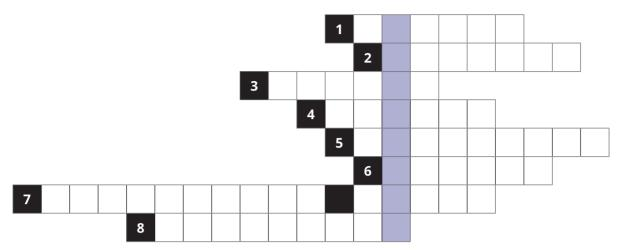
fast-paced full of action/adventure/fun amazing extraordinary a complete must-see

### Review #2

funny average ordinary laughter-free pointless









B Share your opinions about the film genres in 'Exercise A' with your partner. Use the words below.

amazing	annoying	breathtaking	fast-paced
amusing	boring	extraordinary	thrilling


d

unpleasant unrealistic

2 Hobbies and Equipment Matching (1)

&			
climbing	collecting stamps	video games	cooking
cycling	dancing	fencing	fishing
golfing	knitting	painting	playing chess
playing tennis	playing the guitar	reading	rollerblading
scuba diving	skiing	snowboarding	surfing
swimming	taking photos	word games	working out

### 2 Hobbies and Equipment Matching (2)





**3** Prizes, Prizes (1)

<b>%</b>	
YOU LIKE	YOU LIKE
COOKING.	CYCLING.
YOU LIKE	YOU LIKE
DANCING.	FISHING.
YOU LIKE	YOU LIKE
<b>KNITTING</b> .	<b>PAINTING</b> .
YOU LIKE	YOU LIKE
<b>READING</b> .	SCUBA DIVING.
YOU LIKE	YOU LIKE
<b>SKIING</b> .	<b>WORKING OUT</b> .



**3** Prizes, Prizes (2)

9<sup>th</sup> GRADE

YOU HAVE WON A ONE-WEEK COOKERY **YOU HAVE WON A GPS BIKE COMPUTER! COURSE BY MASTER CHEF ANTONIO! YOU HAVE WON A PORTABLE HOME** YOU HAVE WON A HOLIDAY IN A **DANCE BARRE!** LUXURY FISHING LODGE! **ÌN**8 YOU HAVE WON TWO TICKETS TO A YOU HAVE WON A FOUR-DAY KNITTING **COURSE IN PERU! RENAISSANCE ART EXHIBITION!** ÔNS ONS YOU HAVE WON A €50 GIFT CARD FOR **YOU HAVE WON AN UNDERWATER AN ONLINE BOOKSTORE! CAMERA!** 

YOU HAVE WON A WEEKEND'S HOLIDAY

YOU HAVE WON A 1-YEAR GYM MEMBERSHIP!



### **4** Do We Think the Same?

×			
TV Series	boring	TV Series	amusing
chatting online	rubbish	chatting online	annoying
romance films	annoying	romance films	exciting
writing poems	creative	writing poems	creative
surfing on the Net	unpleasant	surfing on the Net	a waste of time
knitting	relaxing	knitting	relaxing
collecting stamps	rubbish	collecting stamps	rubbish
doing origami	wonderful	doing origami	amusing
TV Series	fascinating	TV Series	unrealistic
chatting online	amazing	chatting online	fascinating
romance films	exciting	romance films	annoying
writing poems	exhausting	writing poems	creative
surfing on the Net	enjoyable	surfing on the Net	unpleasant
knitting	boring	knitting	boring
collecting stamps	interesting	collecting stamps	interesting
doing origami	wonderful	doing origami	a waste of time
TV Series	boring	TV Series	thrilling
chatting online	rubbish	chatting online	relaxing
romance films	annoying	romance films	unpleasant
writing poems	creative	writing poems	challenging
surfing on the Net	unpleasant	surfing on the Net	a waste of time
knitting	relaxing	knitting	fascinating
collecting stamps	a waste of money	collecting stamps	ordinary
doing origami	a waste of time	doing origami	amusing
TV Series	ordinary	TV Series	fascinating
chatting online	boring	chatting online	amazing
romance films	rubbish	romance films	exciting
writing poems	exhausting	writing poems	exhausting
surfing on the Net	amusing	surfing on the Net	enjoyable
knitting	relaxing	knitting	fantastic
collecting stamps	a waste of money	collecting stamps	a waste of money
doing origami	fantastic	doing origami	amusing



## 7 Preferences Board Game

	Surfing/ Snowboarding
	Painting/ Knitting
PREFERENCES BOARD GAME	Chess/Board Games
	Move back two spaces
	Dancing/ Singing
	Museum/ Art Gallery
Start	Cycling/ Rollerblading

Taking photos/ Collecting stamps		Finish
Swimming/ Fishing		Move back three spaces
Move back four spaces		Romance films/ Thrillers
Climbing/Skiing		Miss a turn
Move ahead three spaces		Pilates/ Working out
Reading a book/Watching TV		TV series/ Movies
Comedy/ Animation	Go back to the start	Golfing/Fencing
	Reading a Move ahead Universiting Move back Swimming/ Fishing four spaces Fishing Fishing four spaces Fishing	Reading a book/Watching TVMove ahead Move back four spacesNove back Fishing four spaces

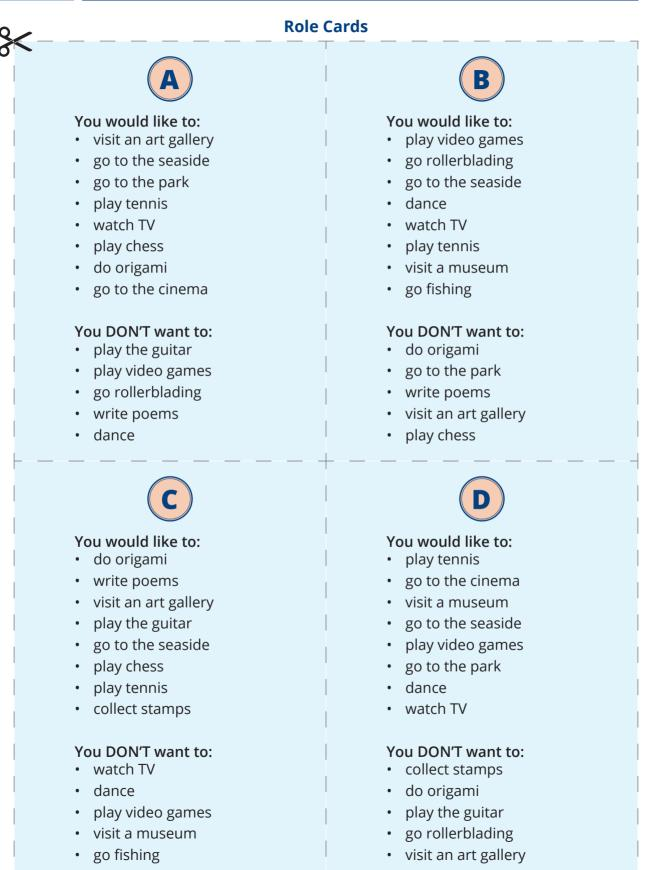


8 Lovely Weekend (1)





### 8 Lovely Weekend (2)





9 Quick Decline

≪		
go for a picnic	watch TV	do origami
on Sunday	today	after school
go swimming	write poems	go surfing
at the weekend	with me	tomorrow
go cycling	surf on the Net	go climbing
on Monday	tonight	this weekend
do homework	play chess	visit a museum
together	after school	tomorrow
go to the seaside	visit an art gallery	play video games
on Sunday	today	tomorrow
watch a movie	cook dinner	play board games
on Saturday	tonight	at the weekend



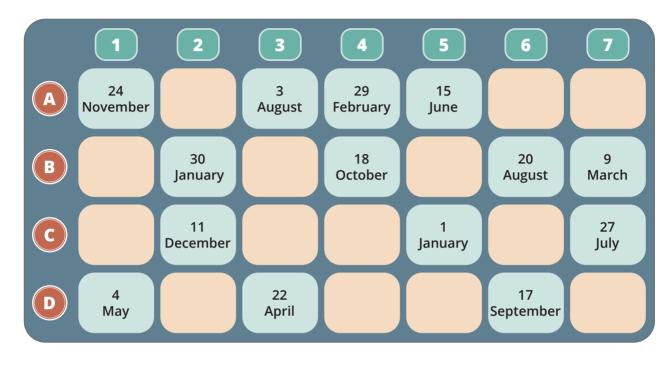
## 10 What Time Is It?

8		CARDS	CLOCK	CARDS
<b>O</b>	twenty past one	ten to eight	$ \begin{array}{cccccccccccccccccccccccccccccccccccc$	11 12 1 10 2 9 0 3 8 4 7 6 5
	half past two	a quarter to nine	11 <sup>12</sup> 1 9 3 8 4 7 6 5	$ \begin{array}{cccccccccccccccccccccccccccccccccccc$
	three o'clock	twenty-five past nine	$ \begin{array}{cccccccccccccccccccccccccccccccccccc$	
	twenty to five	five to ten	9 8 7 7 7 6 7 7 6	
	five past five	a quarter past eleven	$ \begin{array}{cccccccccccccccccccccccccccccccccccc$	10 <sup>11</sup> 12 1 2 9 3 8 7 6 5
	ten past six	twenty-five to one	11 <sup>12</sup> 10 2 9 3 8 4 7 6 5	10 <sup>11</sup> 12 <sup>1</sup> 2 9 3 8 7 6 5 <sup>4</sup>



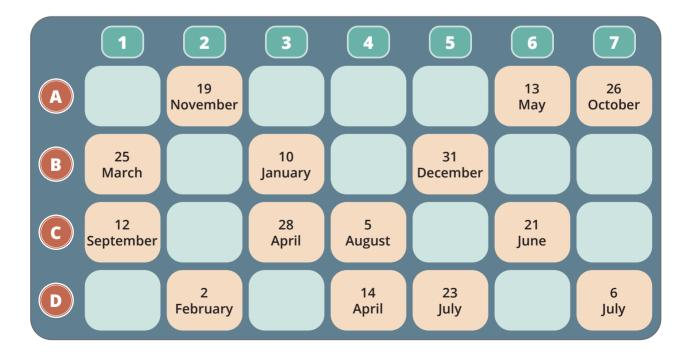
9<sup>th</sup> GRADE

### Student A



 $\geq$ 

Student B



## **12** Social Butterfly


WEEKLY PLAN	WEEKLY PLAN	
MON	 MON	
TUE	 TUE	
WED	 WED	
тни	  тни	
FRI	 FRI	
SAT	 SAT	
SUN	 SUN	
	 + <u> </u>	
WEEKLY PLAN		
	=	
MON	MON	
TUE	MON TUE	
MON TUE WED	 MON TUE WED	
MON TUE WED THU	 MON TUE WED THU	



## 13 Likes and Dislikes Game

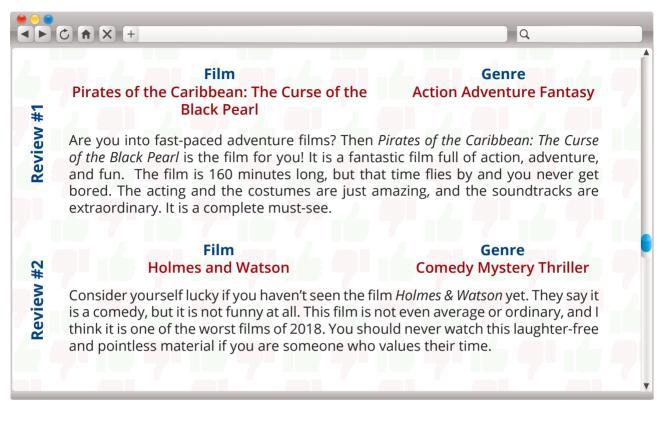
Your favourite athlete	Activities you enjoy doing at weekends	An instrument you love listening to	Your favourite season of the year		Finish
Something you love eating			Miss a turn		Something you like doing at home
Chores you enjoy doing at home	Move ahead here!		Something you like doing after school		A social media platform you hate
	A TV show you enjoy watching		A song you like listening to		Miss a turn
	A film you like watching		Your favourite day of the week		Your favourite sport
	Move ahead two squares		Someone you like spending time with		Somewhere you like going
	Your favourite holiday destination		A hobby you are really into		A sport you like doing
An animal you are crazy about	Something you can't stand doing		Bad Luck! Go back!		Something you like about school
Start			A film genre you dislike	Your favourite singer	Move forward three squares

### 14 Clock Matching





**15** Let's Write a Review!



B Choose a film you like/dislike. Write your opinions about it in a short review. Use at least two of the words below.



			Q	
	Film		Genre	
iev	47	47	67	
Rev				
		7		

# REFERENCES

- https://www.fluentu.com/blog/educator-english/esl-vocabulary-games/ DA: 29.06.2021, 11.52
- https://www.teach-this.com/functional-activities-worksheets/directions DA: 28.06.2021, 17.04
- https://www.teach-this.com/images/resources/can-you-tell-me-the-way.pdf DA: 28.06.2021, 19.11
- https://learnenglishteens.britishcouncil.org/sites/teens/files/finding\_a\_home\_-\_exercises\_3.pdf DA: 07.08.2021, 00.05
- https://learnenglishteens.britishcouncil.org/sites/teens/files/finding\_a\_home\_-\_answers\_2.pdf DA: 07.08.2021, 00.10
- https://learnenglishteens.britishcouncil.org/skills/listening/elementary-a2-listening/tour-london DA: 07.08.2021, 00.15
- https://learnenglishteens.britishcouncil.org/sites/teens/files/tour\_of\_london\_-\_exercises\_4.pdf DA: 07.08.2021, 00.21
- https://learnenglishteens.britishcouncil.org/sites/teens/files/tour\_of\_london\_-\_answers\_4.pdf DA: 07.08.2021, 00.24
- https://www.teach-this.com/images/preview-general/likes-dislikes/likes-and-dislikes-board-game. png DA: 19.08.2021, 02.08
- https://www.teach-this.com/images/preview-general/time/missing-dates.png DA: 22.08.2021, 18.11
- https://www.teach-this.com/images/preview-general/time/time-pelmanism-game.png DA: 22.08.2021, 21.23
- https://learnenglishteens.britishcouncil.org/skills/speaking/elementary-a2-speaking/giving-your-opinion DA: 05.09.2021, 21.29
- https://learnenglishteens.britishcouncil.org/skills/listening/intermediate-b1-listening/weekend DA: 06.09.2021, 00.30
- https://games4esl.com/esl-worksheets/daily-routine-worksheets/ DA: 11.09.2021, 21.15
- https://www.teach-this.com/esl-games/answer-games DA: 16.09.2021, 14.30

# **ICONS USED IN THE BOOK**

- www.shutterstock.com/608876975
- www.shutterstock.com/253738516
- www.shutterstock.com/381264859

## **VISUAL REFERENCES**

www.shutterstock.com/416173357 (Kitap Kapak Foto), DA: 27.06.2018, 23.22

#### **THEME 1**

- Activity 3, www.shutterstock.com/344093876, P. 17-18, DA: 29.06.2021, 13.45, Görsel Tasarım Uzmanı tarafından düzenlenmiştir.
- Activity 4, www.shutterstock.com/234712885, P. 19, DA: 29.06.2021, 13.45, Görsel Tasarım Uzmanı tarafından düzenlenmiştir.
- Activity 5, www.shutterstock.com/379913020, P. 20, DA: 16.02.2016, 17.16, Görsel Tasarım Uzmanı tarafından düzenlenmiştir.
- Activity 6, www.123rf.com/64308745, P. 21, DA: 29.06.2021, 13.45, Görsel Tasarım Uzmanı tarafından düzenlenmiştir.
- Activity 6, www.123rf.com/39267091, P. 21, DA: 29.06.2021, 14.00, Görsel Tasarım Uzmanı tarafından düzenlenmiştir.
- Activity 6, www.123rf.com/106198714, P. 21, DA: 29.06.2021, 14.10, Görsel Tasarım Uzmanı tarafından düzenlenmiştir.
- Activity 6, www.123rf.com/51757540, P. 21, DA: 29.06.2021, 15.00, Görsel Tasarım Uzmanı tarafından düzenlenmiştir.
- Activity 6, www.shutterstock.com/262851386, P. 22, DA: 28.08.2017, 16.52, Görsel Tasarım Uzmanı tarafından düzenlenmiştir.
- Activity 7, P. 23, Görsel Tasarım Uzmanı tarafından düzenlenmiştir.
- Activity 9, P. 24, Görsel Tasarım Uzmanı tarafından düzenlenmiştir.
- Activity 11, P. 26, Görsel Tasarım Uzmanı tarafından düzenlenmiştir.

#### **THEME 2**

- Activity 1, www.123rf.com/38304535, P. 35, DA: 13.08.2021, 15.40
- Activity 1, www.123rf.com/15904583, P. 35, DA: 13.08.2021, 15.41
- Activity 1, www.123rf.com/95406579, P. 35, DA: 13.08.2021, 15.41
- Activity 1, www.123rf.com/53124533, P. 35, DA: 13.08.2021, 15.42
- Activity 1, www.123rf.com/22198498, P. 35, DA: 13.08.2021, 15.42
- Activity 1, www.123rf.com/39218770, P. 35, DA: 13.08.2021, 15.43
- Activity 1, www.123rf.com/10045976, P. 35, DA: 13.08.2021, 15.43
- Activity 1, www.123rf.com/133624793, P. 35, DA: 13.08.2021, 15.44
- Activity 1, www.123rf.com/62370681, P. 35, DA: 13.08.2021, 15.44
- Activity 1, www.123rf.com/65225354, P. 35, DA: 13.08.2021, 15.45
- Activity 1, www.123rf.com/24440860, P. 35, DA: 13.08.2021, 15.45
- Activity 1, www.123rf.com/135774186, P. 35, DA: 13.08.2021, 15.46
- Activity 1, www.123rf.com/67724300, P. 35, DA: 13.08.2021, 15.47
- Activity 1, www.123rf.com/90855436, P. 35, DA: 13.08.2021, 15.47
- Activity 1, www.123rf.com/71969872, P. 35, DA: 13.08.2021, 15.47
- Activity 5, www.123rf.com/152342309, 89717628 P. 39, Görsel Tasarım Uzmanı tarafından düzenlenmiştir.
- Activity 6, www.123rf.com/11970557, P. 40, DA: 12.08.2021, 21.26
- Activity 6, www.123rf.com/155408156, P. 40, DA: 12.08.2021, 21.31
- Activity 6, www.123rf.com/54006019, P. 40, DA: 12.08.2021, 21.32

- Activity 6, www.123rf.com/149904432, P. 40, DA: 12.08.2021, 21.32
- Activity 6, www.123rf.com/120218003, P. 40, DA: 12.08.2021, 21.33
- Activity 6, www.123rf.com/17081346, P. 40, DA: 12.08.2021, 21.33
- Activity 6, www.123rf.com/54942382, P. 40, DA: 12.08.2021, 21.34
- Activity 6, www.123rf.com/73489700, P. 40, DA: 12.08.2021, 21.34
- Activity 6, www.123rf.com/50212658, P. 40, DA: 12.08.2021, 21.35
- Activity 6, www.123rf.com/139594432, P. 40, DA: 12.08.2021, 21.35
- Activity 6, www.123rf.com/18540537, P. 40, DA: 12.08.2021, 21.36
- Activity 6, www.123rf.com/92442423, P. 40, DA: 12.08.2021, 21.36
- Activity 6, www.123rf.com/12134178, P. 40, DA: 12.08.2021, 21.37
- Activity 6, www.123rf.com/20978895, P. 40, DA: 12.08.2021, 21.37
- Activity 6, www.123rf.com/135706651, P. 40, DA: 12.08.2021, 21.38
- Activity 6, www.123rf.com/93289707, P. 40, DA: 12.08.2021, 21.38
- Activity 6, www.123rf.com/7101185, P. 40, DA: 12.08.2021, 21.38
- Activity 6, www.123rf.com/37344331, P. 40, DA: 12.08.2021, 21.39
- Activity 6, www.123rf.com/157526716, P. 40, DA: 12.08.2021, 21.39
- Activity 6, www.123rf.com/146113721, P. 40, DA: 12.08.2021, 21.40
- Activity 7, www.123rf.com/13322485, P. 43, DA: 13.08.2021, 15.38
- Activity 7, www.123rf.com/13917999, P. 43, DA: 13.08.2021, 15.38
- Activity 7, www.123rf.com/78785713, P. 43, DA: 13.08.2021, 15.39
- Activity 7, www.123rf.com/59352201, P. 43, DA: 13.08.2021, 15.40
- Activity 8, www.123rf.com/57409096, P. 44, DA: 16.08.2021, 18.14
- Activity 8, www.123rf.com/65415119, P. 44, DA: 16.08.2021, 18.14
- Activity 12, www.123rf.com/39472916, P. 44, DA: 16.08.2021, 18.14
- Activity 12, www.123rf.com/40984697, P. 44, DA: 16.08.2021, 18.14

#### **THEME 3**

- Activity 1, https://www.dvdsreleasedates.com/posters/800/D/Downton-Abbey-2019-movie-poster.jpg DA: 20.08.2021, 02.18
- Activity 1, https://picfiles.alphacoders.com/101/101454.jpg DA: 20.08.2021, 02.23
- Activity 1, https://m.media-amazon.com/images/M/MV5BZDk1NDQ2MWMtOTViNi00NDc5LWJIMTAtODRk-MGRkZjA2NTBiL2ltYWdIL2ltYWdIXkEyXkFqcGdeQXVyNTc3MjUzNTI@.\_V1\_.jpg DA: 20.08.2021, 02.30
- Activity 1, https://cdn.moviescore.com/posters/1832.jpg?mtime=2020-06-06-22-33-09 DA: 20.08.2021, 02.35
- Activity 1, https://cdn.shopify.com/s/files/1/0037/8008/3782/products/truman\_show\_teaser\_NG06277\_B2\_ framed5\_2bc9ec41-7a01-4f45-9e71-6dc42ada2743-641538.jpg?v=1611688542 DA: 20.08.2021, 02.38
- Activity 1, https://www.themoviedb.org/t/p/original/8PkKsI7EXAcnov2ap6dnu3fYWFe.jpg DA: 20.08.2021, 02.39
- Activity 1, https://i.pinimg.com/originals/b9/f3/47/b9f347cdd23fd18e6a2aeb71a4dde549.jpg DA: 20.08.2021, 02.39
- Activity 1, https://m.media-amazon.com/images/M/MV5BM2NiYTc1ZjItYmY5OS00MzQwLWJjZjctZjk4NTNIMzg3ZjQxXkEyXkFqcGdeQXVyNzEzNjU1NDg@.\_V1\_FMjpg\_UX1000\_.jpg DA: 21.08.2021, 20.56
- Activity 2, www.123rf.com/92686084, P. 60, DA: 28.08.2021, 19.06
- Activity 2, www.123rf.com/54006655, P. 60, DA: 28.08.2021, 19.06
- Activity 2, www.123rf.com/171736819, P. 60, DA: 28.08.2021, 19.07
- Activity 2, www.123rf.com/112061008, P. 60, DA: 28.08.2021, 19.08
- Activity 2, www.123rf.com/37653537, P. 60, DA: 28.08.2021, 19.08
- Activity 2, www.123rf.com/27943922, P. 60, DA: 28.08.2021, 19.09
- Activity 2, www.123rf.com/69572369, P. 60, DA: 28.08.2021, 19.09
- Activity 2, www.123rf.com/52578251, P. 60, DA: 28.08.2021, 19.09

- Activity 2, www.123rf.com/90527765, P. 60, DA: 28.08.2021, 19.10
- Activity 2, www.123rf.com/135407739, P. 60, DA: 28.08.2021, 19.10
- Activity 2, www.123rf.com/12178260, P. 60, DA: 28.08.2021, 19.11
- Activity 2, www.123rf.com/108101072, P. 60, DA: 28.08.2021, 19.11
- Activity 2, www.123rf.com/12496454, P. 60, DA: 28.08.2021, 19.12
- Activity 2, www.123rf.com/168013878, P. 60, DA: 07.09.2021, 10.24
- Activity 2, www.123rf.com/10045976, P. 60, DA: 13.08.2021, 15.43
- Activity 2, www.123rf.com/156847909, P. 60, DA: 28.08.2021, 19.13
- Activity 2, www.123rf.com/59488282, P. 60, DA: 28.08.2021, 19.15
- Activity 2, www.123rf.com/117033549, P. 60, DA: 28.08.2021, 19.15
- Activity 2, www.123rf.com/68697240, P. 60, DA: 28.08.2021, 19.15
- Activity 2, www.123rf.com/14270533, P. 60, DA: 28.08.2021, 19.16
- Activity 2, www.123rf.com/127047535, P. 60, DA: 28.08.2021, 19.16
- Activity 2, www.123rf.com/7552676, P. 60, DA: 28.08.2021, 19.16
- Activity 2, www.123rf.com/6438266, P. 60, DA: 28.08.2021, 19.18
- Activity 2, www.123rf.com/51239198, P. 60, DA: 28.08.2021, 19.18
- Activity 3, www.123rf.com/88169701, P. 63, DA: 28.08.2021, 19.20
- Activity 7, www.123rf.com/27673315, P. 64, DA: 07.09.2021, 10.23
- Activity 10, www.123rf.com/165867458, P. 68, DA: 28.08.2021, 19.19
- Activity 10, www.123rf.com/56673610, P. 68, DA: 28.08.2021, 19.19
- Activity 12, www.123rf.com/93713178, P. 70, DA: 07.09.2021, 10.24
- Activity 14, www.123rf.com/44518295, P. 72, DA: 28.08.2021, 19.19
- Activity 15, www.123rf.com/102549468, P. 73, DA: 28.08.2021, 19.20

#### **THEME 4**

- Activity 1, www.123rf.com/111979677, P. 82, DA: 14.09.2021, 12.46
- Activity 1, www.123rf.com/89682834, P. 82, DA: 14.09.2021, 12.46
- Activity 1, www.123rf.com/120636197, P. 82, DA: 14.09.2021, 12.46
- Activity 1, www.123rf.com/150185283, P. 82, DA: 14.09.2021, 12.47
- Activity 1, www.123rf.com/110093982, P. 82, DA: 14.09.2021, 12.47
- Activity 1, www.123rf.com/128614478, P. 82, DA: 14.09.2021, 12.48
- Activity 1, www.123rf.com/32580414, P. 82, DA: 14.09.2021, 12.48
- Activity 1, www.123rf.com/80853859, P. 82, DA: 14.09.2021, 12.49
- Activity 1, www.123rf.com/19495071, P. 82, DA: 14.09.2021, 13.12
- Activity 1, www.123rf.com/136523719, P. 82, DA: 14.09.2021, 12.49
- Activity 1, www.123rf.com/107715040, P. 82, DA: 14.09.2021, 12.50
- Activity 1, www.123rf.com/125361904, P. 82, DA: 14.09.2021, 12.50
- Activity 1, www.123rf.com/107944099, P. 82, DA: 14.09.2021, 12.50
- Activity 1, www.123rf.com/129616189, P. 82, DA: 14.09.2021, 12.51
- Activity 1, www.123rf.com/49233474, P. 82, DA: 14.09.2021, 12.51
- Activity 1, www.123rf.com/30966069, P. 82, DA: 14.09.2021, 12.52
- Activity 1, www.123rf.com/110447445, P. 82, DA: 14.09.2021, 12.52
- Activity 1, www.123rf.com/155564643, P. 82, DA: 14.09.2021, 12.52
- Activity 1, www.123rf.com/156304043, P. 82, DA: 14.09.2021, 12.53
- Activity 1, www.123rf.com/156016161, P. 82, DA: 14.09.2021, 12.53
   Activity 1, www.123rf.com/156016161, P. 82, DA: 14.09.2021, 12.53
- Activity 3, www.123rf.com/13554012, P. 85, DA: 19.09.2021, 19.58
- Activity 3, www.123rf.com/15879256, P. 85, DA: 19.09.2021, 19.58
- Activity 3, www.123rf.com/25924878, P. 85, DA: 19.09.2021, 19.59